




VM-3000 SERIES INTEGRATED VOICE EVACUATION SYSTEM



Emergency Voice Alarm System
Incorporating Digital Audio PA, Paging and BGM

High-quality, compact public address system also features safety-enhancing emergency ev



SYSTEM FEATURES

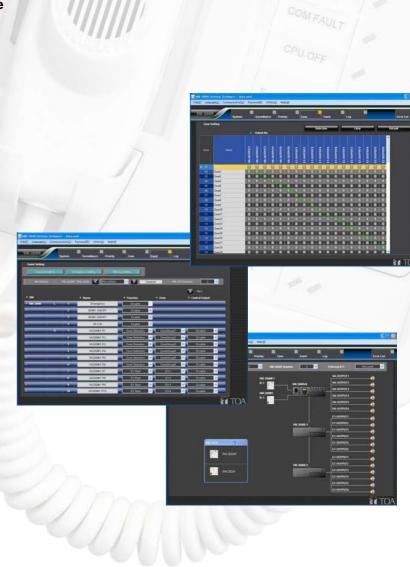
- Max. 4 MIC/LINE inputs
- 2 BGM inputs
- Up to 4 Fireman's/Remote Microphones connectable (max. 2 Fireman's Microphones)
- Max. 60 assignable speaker zone outputs (6 zones per amplifier)
- Volume setting possible for each zone
- Digital audio processed & controlled
 - Full digital audio mixing (DSP)
 - Built-in high quality electronic voice message
- Intuitive configuration
 - Zone setting, priority setting, failure detection setting by dedicated PC software
 - LCD display of current status and configuration setting of system units.

Emergency functions

- Continuous speaker line monitoring without interruption of BGM distribution or paging announcements
- Complete fault detection and indication
- Off-site log check capability via LAN
- Both built-in and remote Fireman's Microphones
- Built-in voice alarm message
- 2-Phased voice alarm message (Alert and Evacuation) broadcasting

Paging functions

- 2 Remote Microphone interface lines
- Paging (All zones/Group/Individual)
- 2-channel broadcast with external amplifier (Paging/BGM)



for small and medium venues acuation functions.



TOA, which boasts 50 years' experience in the development of emergency broadcast systems worldwide, now introduces a system that fully integrates emergency and general-purpose broadcast functions. The TOA VM-3000 Series is a combined emergency voice alarm system and public address system that was developed as one of the members of the Venas Integrated Voice Evacuation System family. TOA has developed and will continue to develop emergency broadcast systems, always ensuring that its products comply with the voice evacuation safety standards, such as EN54-16, established by the countries where those products are used.

The VM-3000 Series is ideal for small and medium-sized applications, such as shopping centers, retail stores, schools and fitness clubs. It incorporates such emergency voice alarm functions as continuous speaker line monitoring and a built-in voice alarm. This easy to install and set up, all-in-one system also offers PA broadcasting, paging and BGM functions that operate with uncompromisingly high audio quality to ensure consistently high intelligibility.

The VM-3000 Series is digitally audio processed and controlled, with fully digital audio mixing and a built-in high-quality electronic voice message feature. The system may be set up directly using the controls and LCD display on the front panel, which also enables easy operation of the system. Operational versatility is further enhanced by a dedicated PC software configuration capability for uploading and downloading settings via LAN.



for small and medium venues acuation functions.

SPECIFICATIONS

EXT PA Link

General Control

DC24V Output

Dimensions

Option

Emergency Control



*0dB = 1V

	voice Alarm System Ampillier	voice Alarm System Amplifier	vivi Extension Ampliller	vivi Extension Ampillier	
Power Source					
Power Consumption	600W (with rated output signal), 260W (according to EN60065)	850W (with rated output signal), 380W (according to EN60065)	600W (with rated output signal), 260W (according to EN60065)	850W (with rated output signal), 380W (according to EN60065)	
Rated Output	240W	360W	240W	360W	
Frequency Response		50 - 20,000 Hz, ±3dB	(at 1/3 rated output)		
Distortion		Under 0.7% (at rat	ed output, 1kHz)		
S/N Ratio	Over 85dB				
Audio Input/Output Characteristic	Sampling frequency: 48kHz A/D D/A CONVERTER: 24bit Input 1 – 3: -50dB* (MIC)/-10dB (LINE) (changeable) 600Ω, electronically balanced combined XLR connector (female)/phone jack Input 4: -50dB* (MIC)/-10 dB (LINE) (changeable) 600Ω, electronically balanced removable terminal block(14 pins) BGM 1 – 2: -10 dB, 10kΩ unbalanced, RCA pin jack External amplifier Input: 100V Line removable terminal block(14 pins)		_		
Input			External amplifier input: 100V line, removable terminal block (14 pins)		
Output	Speaker output 1 – 6: Total within 240W, removable terminal block (14 pins) Direct output : Direct output from internal or external amplifier, removable terminal block (16 pins) Recording output BGM / Paging: 0dB*, 10kΩ, unbalanced, RCA pin jack	Speaker output 1 – 6: Total within 360W, removable terminal block (14 pins) Direct output : Direct output from internal or external amplifier, removable terminal block (16 pins) Recording output BGM / Paging: 0dB*, 10kΩ, unbalanced, RCA pin jack	Speaker output 1 – 6: Total within 240W, removable terminal block (14 pins) Direct output : Direct output from internal or external amplifier, removable terminal block (16 pins)	Speaker output 1 – 6: Total within 360W, removable terminal block (14 pins) Direct output : Direct output from internal or external amplifier, removable terminal block (16 pins)	
RM Link	Input 1 – 2: Connecting the RM-300MF/RM-200M Remote Microphone. RJ45 female connector Link cable: Category 5 Shielded Twisted-Pair straight cable (CAT5-STP)		-		
Network I/F	RJ45 female connector Link cable: Category 5 Shielded Twisted-Pair straight cable (CAT5-STP)		-	_	
VM Link			Input: Connecting the VM-3240VA or VM-3360VA, RJ45 female connector Output: Connecting the VM-3240E or VM-3360E, RJ45 female connector in the VM-3240E or VM-3240E or VM-3260E, RJ45 female connector in the VM-3240E or VM-3240E or VM-3260E, RJ45 female connector in the VM-3260E, R		

Input 1 – 5: No-Voltage make contact input, open voltage : 24V DC, short-circuit current: under 2mA, RJ45 female connector Input 6: Isolated voltage input: Inactive; -24V ±20%/Active; +24V ±20%, RJ45 female connector Status out: Relay contact output, withstand voltage: 40V DC, operating current: 2 – 300mA, RJ45 female connector Relay contact 1 – 6, 125V AC or 30V DC, total under 5A, removable terminal block (16 pins) **ATT Control** Power Input/Output Power in: Connecing the VX-2000DS (operating range: 20 - 40V DC) PS out: DC 28V/18A M4 Screw terminal distance between (operating range: 20 - 40V DC) PS out: DC 28V/24A M4 Screw terminal distance between (operating range: 20 - 40V DC) (operating range: 20 - 40V DC) PS out: DC 28V/18A PS out: DC 28V/24A

Connecting the VP-2421, RJ45 female connector Link cable: Category 5 Shielded Twisted-Pair straight cable (CAT5-STP) Input 1 – 8: No-Voltage make contact input, open voltage: 24V DC, short-circuit current: under 2mA, removable terminal block (14 pins)
Output 1 – 8: Isolated open collector output, withstand voltage: 30V DC, operating current: under 10mA, removable terminal block (14 pins)

M4 Screw terminal distance between M4 Screw terminal distance between 24V DC, Maximum feeding current 0.3A Connecting the VX-2000DS, RJ45 female connector

DS Link Link cable: Category 5 Shielded Twisted-Pair straight cable (CAT5-STP) -5°C to +45°C **Operating Temperature** Operating Humidity 5% to 95%RH (no condensation)

16.5kg Weight 19kg Power cable (2m) \times 1, Setting software (CD) \times 1, Link cable (3m) \times 2, Plastic foot \times 4, Plastic foot mounting screw \times 4, Emergency microphone \times 1, Removable terminal plug (14 pins) \times 3, Removable terminal plug (16 pins) \times 1 Accessories

482 (W) × 132.6 (H) × 431.2 (D)mm

> Power cable (2m) \times 1, Link cable (3m) \times 2, Plastic foot \times 4, Plastic foot mounting screw × 4, Removable terminal plug (14 pins) × 3, Removable terminal plug (16 pins) × 1 Input transformer: IT-450















Link cable: Category 5 Shielded Twisted-Pair straight cable (CAT5-STP)

482 (W) × 132.6 (H) × 407 (D)mm

19kg

barriers 11 mm



	RM-300MF	RM-320F
	Fireman's Microphone	Fireman's Microphone Extension
Power Source	24V DC (operating range: 15 – 40V DC, supplied from the VM-3000 system)	_
Current Consumption	100mA (RM-300MF), 550mA (with 3 RM-320F connected)	150mA max. (in terms of RM-300MF)
Frequency Response	200 – 15,000 Hz	_
Distortion	Under 1%	_
S/N Ratio	Over 55 dB	_
Microphone	Unidirectional dynamic microphone with talk key, compressor (on/off switchable)	_
Volume Control	Microphone volume control / Buzzer volume control	_
Connection Cable	Main line: shielded CPEV cable (each one pair of Audio line, Data line, Power supply line) or Category 5 Shielded Twisted-Pair cable for LAN (CAT5-STP), M3 screw terminal	-
No. of Connectable RM-320F	Max 3 units	_
No of Funtion Keys	_	20
Operation	Emergency key, Evacuate key, Alert key, Emergency reset key, CPU switch, Reset switch	_
Operating Temperature	−5°C to 45°C	_
Operating Humidity	5% to 95% RH (no condensation)	_
Finish	ABS resin, blueish gray	ABS resin, blueish gray
Dimensions	200(W) x 215(H) x 82.5(D) mm	175(W) x 215(H) x 70(D) mm
Weight	1.1kg (with wall mounting bracket unit)	700g
Accessories	Wall mounting bracket unit x 1, Wall mounting screw x 2, Electrical box mounting screw x 2	Wall mounting bracket x 1, Wall mounting screw x 2





	RM-200M Remote Microphone	RM-210 Remote Microphone Extension
Power Source	24V DC (operating range: 14 – 28V DC) Power input jack: Non-polarity type Usable power input plug*2: Outer diameter ø5.5mm, inner diameter: ø2.1mm, length: 9.5mm	-
Current Consumption	Under 100mA	20mA max. (in terms of RM-200M's DC power input)
Audio Output	$0dB^*$: $600Ω$, balanced	_
Frequency Response	100 – 20,000 Hz	_
Distortion	Under 1%	_
S/N Ratio	Over 60 dB	_
Microphone	Unidirectional electret condenser microphone	_
Volume Control	Microphone volume control	_
Connection Cable and Connection	Category 5 Shielded Twisted-Pair cable, RJ45 connector	_
No of Funtion Keys	13	10
Finish	ABS resin, blueish gray	ABS resin, blueish gray
Dimensions	190(W) x 76.5(H) x 215(D) mm (Gooseneck microphone excluded)	110(W) x 76.5(H) x 215(D) mm
Weight	750g	350g
Option	Wall mounting bracket: WB-RM200	Wall mounting bracket: WB-RM200

^{* 0}dB = 1V *2 Use the AC adapter AD-246 or equivalent.

SYSTEM EQUIPMENT



VP-2241 (240 W×1) VP-2421 (420W×1)

Power Amplifier

Power Amplifier uses the VP-200VX Power Amplifier Input Module per channel.



VX-2000DS

Emergency Power Supply

The VX-2000DS Emergency Power Supply Unit supplies the DC power to each equipment in the SX-2000 system by connecting the VX-200PS Power Supply Unit.

VX-200PS

Power Supply Unit

The VX-200PS Power Supply Unit is mounted in the VX-2000PF Power Supply Frame when in use.



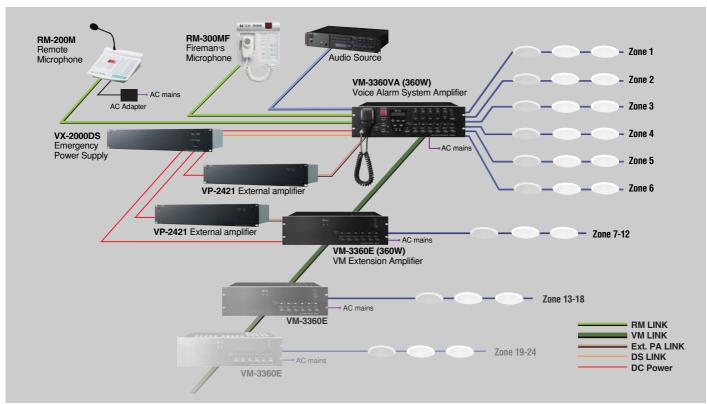


VX-2000PF

Power Supply Frame

The VX-2000PF permits the VX-200PS Power Supply Unit to be mounted in an equipment rack. Up to 3 VX-200PS units can be installed in the unit.

SYSTEM EXAMPLE







TOA Corporation